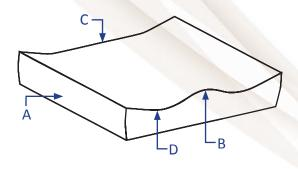
## **PRISM ELITE CUSHION**



The Prism Elite Cushion ™ was designed for users that require moderate postural support and offers gentle contours helping to promote correct seating posture. A top layer of soft, comfortable visco foam, along with the visco and medium density polyurethane foam, offers pressure distribution and relief. We truly have designed an Elite cushion.



## **CUSHION THICKNESS**

A- Height at adductor = 4"

B- Height at abductor = 4 1/2"

C- Height at rear IT = 3"

D- Leg Trough = 3"

Prism S	Series Cushion	STYLE: <b>Elite</b>				
Stock Sizes – Same Day Shipment						
ADP CODE: SESFM0060						
Part Number	Size W x L	Part Number	Size W x L			
EC1616	16" x 16"	EC1818	18" x 18"			
EC1618	16" x 18"	EC2016	20" x 16"			
EC1816	18" x 16"	EC2018	20" x 18"			
Non-Stock Sizes – Shipment within 3 business days						
ADP CODE: SESFM0060						
Part Number	Size W x L	Part Number	Size W x L			
EC1620	16" x 20"	EC1720	17" x 20"			
EC1716	17" x 16"	EC1820	18" x 20"			
EC1718	17" x 18"	EC2020	20" x 20"			
Custom Sizes - Shipment within 7 business days						
ADP CODE: SESFM0065						
Par	t Number	Size W x L				
	ECCUS	Custom				

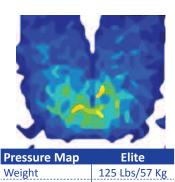




## **Product Highlights:**

- ✓ Standard water proof outer cover
- ✓ Waterfall front edge for foot propelling
- ✓ Lightweight cushion
- ✓ Core layer of visco-elastic foam (memory foam) to provide comfort
- ✓ Non-slip bottom on washable incontinent cover
- ✓ Promotes moderate postural support
- ✓ Slight medial thigh support for positioning
- √ 4-way stretch, water resistant inner liner
- ✓ 4-way stretch, breathable outer cover
- ✓ Product Weight: 2.8 lbs (18"W x 16"L) User Weight: 250 lbs

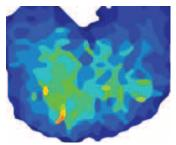
Warranty: Two (2) years limited on cushion and 90 days on cover.



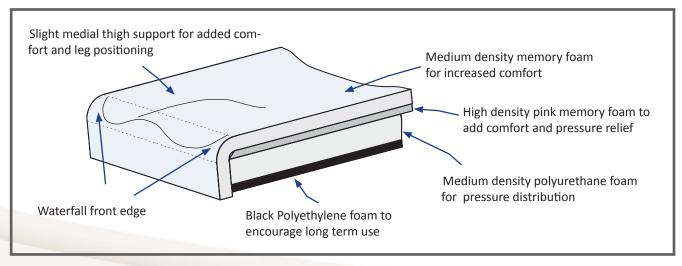
Pressure Map	Elite			
Weight	125 Lbs/57 Kg			
Duration	1 hr			
Average Pressure	30 mmHg			

## Pressure Reading Scale in mmHG

>=												>=
0	8	15	23	31	38	46	54	62	69	77	85	92



Pressure Map	Elite			
Weight	200 Lbs / 91 Kg			
Duration	1 hr			
Average Pressure	31 mmHg			



Phone: 888-737-4011